

Vishay Tedea-Huntleigh

Tension Compression Load Cells



ATEX(Ex)

FEATURES

- · Capacities 50 1000kg
- Nickel plated alloy steel (615) or stainless steel (616) construction
- IP67 protection
- · For use in tension or compression
- 6 wire (sense) circuit
- Model 615 output standardised to ±0.1%

OPTIONAL FEATURE

• EEx ia IIC T4 hazardous area approval

DESCRIPTION

Models 615 and 616 are tension-compression load cells which share the same dimensions. Humidity resistant coating and shielded cables enable these load cells to be used in harsh environments while maintaining their operating specifications.

The additional sense wires compensate for changes in lead resistance due to temperature change and/or cable extension.

Ideally suited for lever conversions, hanging scales, force measurement and a wide range of other industrial applications.

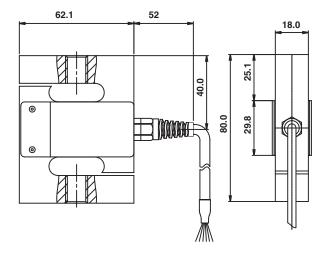
Model 616 is made from stainless steel and has bonded covers for additional protection (except 50kg). An alternative lower cost version is made from alloy steel (model 615), with rivetted covers.

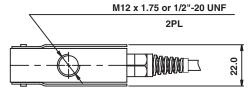
APPLICATIONS

- Hopper (Tank weighing)
- · Hybrid scales
- · Belt weighing
- · Lever arm conversions
- Material testing machines
- Vibrations filling equipment
- · Dynamometers

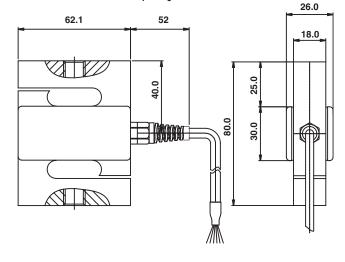
OUTLINE DIMENSIONS in millimeters

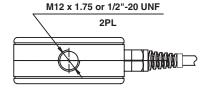
Dimensions - Models 615 and 616 - 50kg only





Dimensions - Model 616 - except 50kg





All dimensions in mm

Vishay Tedea-Huntleigh

Tension Compression Load Cells

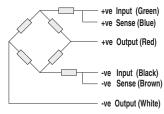


SPECIFICATIONS

PARAMETER	VALUE		UNIT
Accuracy class	Non-Approved	G	
Maximum no. of intervals (n)	1000	3000	
Rated capacity-R.C. (E _{max})	50, 100, 150, 200, 300, 500, 750, 1000*		kg
Rated output-R.O.	2.0		mV/V
Rated output tolerance	0.002		±mV/V
Zero balance	0.2		±mV/V
Zero Return, 30 min.	0.05	0.017	±% of applied load
Total Error (per OIML R60)	0.05	0.02	±% of rated output
Temperature effect on zero	0.01	0.004	±% of rated output/°C
Temperature effect on output	0.003	0.0012	±% of load/°C
Temperature range, compensated	-10 to +40		°C
Temperature range, safe	-30 to +70		°C
Maximum safe central overload	150		% of R.C.
Ultimate central overload	300		% of R.C.
Excitation, recommended	10		Vdc or Vac rms
Excitation, maximum	15		Vdc or Vac rms
Input impedance	400±20		Ohms
Output impedance	350±3		Ohms
Insulation resistance	>2000		Mega-Ohms
Cable length	3.0		m
Cable type	6 wire, PVC, single floating screen**		Standard
Construction	615 - alloy steel, 616 - stainless steel		
Environmental protection	IP67		

- * 616 does not include 50kg
- ** 616 has polyurethane jacket braided cable with dual floating screen

Wiring Schematic Diagram (Balanced bridge configuration)



VISHAY TRANSDUCERS (VT) SALES OFFICES

VT Americas City of Industry, CA PH: +1-626-858-8899 FAX: +1-626-332-3418 vt.us@vishaymg.com

VT Netherlands Breda PH: +31-76-548-0700 FAX: +31-76-541-2854 vt.nl@vishaymg.com VMG UK Basingstoke

PH: +44-125-646-2131 FAX: +44-125-647-1441 vt.uk@vishaymg.com

VMG Israel Netanya PH: +972-9-863-8888 FAX: +972-9-863-8800 vt.il@vishaymg.com VMG Germany Heilbronn

PH: +49-7131-3901-260 FAX: +49-7131-3901-2666 vt.de@vishaymg.com

VT China Tianjin PH: +86-22-2835-3503 FAX: +86-22-2835-7261 vt.prc@vishaymg.com VMG France Chartres

PH: +33-2-37-33-31-20 FAX: +33-2-37-33-31-29 vt.fr@vishaymg.com

VT Taiwan* Taipei PH: +886-2-2696-0168 FAX: +886-2-2696-4965 vt.roc@vishaymg.com *Asia except China

Legal Disclaimer Notice



Vishay

Notice

Specifications of the products displayed herein are subject to change without notice. Vishay Intertechnology, Inc., or anyone on its behalf, assumes no responsibility or liability for any errors or inaccuracies.

Information contained herein is intended to provide a product description only. No license, express or implied, by estoppel or otherwise, to any intellectual property rights is granted by this document. Except as provided in Vishay's terms and conditions of sale for such products, Vishay assumes no liability whatsoever, and disclaims any express or implied warranty, relating to sale and/or use of Vishay products including liability or warranties relating to fitness for a particular purpose, merchantability, or infringement of any patent, copyright, or other intellectual property right.

The products shown herein are not designed for use in medical, life-saving, or life-sustaining applications. Customers using or selling these products for use in such applications do so at their own risk and agree to fully indemnify Vishay for any damages resulting from such improper use or sale.

www.vishay.com Revision: 08-Apr-05